



The Quadra-Fire difference

In America, before the Clean-Air Act took effect, there were more than 500 wood stove manufacturers around the country. In 1985, almost all of them stopped making stoves rather than adapt to the more stringent regulations. Most of those that remained turned to catalytic combustion as a solution. But the company now called Quadra-Fire chose instead to look at wood burning in an entirely new way.

After nearly two years of research and development, founders Alan Trusler and Dan Henry developed and patented the Quadra-Burn system that burns and re-burns gases and smoke in four different zones of the firebox. The technology set a new standard for clean, fuel-efficient heating with wood. And because it is non-catalytic, the system does not degrade in performance over time. For over 20 years, our stoves have been the cleanest burning non-catalytic wood stoves tested by the EPA. Tested to Australian hardwood, Quadra-Fire wood fires have the highest efficiencies of any wood product on the Australian market. The average efficiency of inddor wood heaters on the Australian Market is 65%. Quadrafire has an average efficiency of up to 85% with a maximum of up to 91%. This equates to substantial wood savings to you the customer.

Each Quadra-Fire stove is designed with a mind toward efficiency and an eye toward beauty. We put great care into every product, using thick steel and design details that both enhance performance and keep the stove and wood fireplace working for you day after day, for many, many years. Efficient, reliable, easy-to-use, and environmentally friendly, Quadra-Fire is always the smart choice for alternative-energy home heating.

Tradition of excellence

With Quadra-Fire, performance comes standard. These durable wood-burning stoves and wood fireplaces are built to last. It all started with the development of the Four-Point Burn System. This patented technology produced intense rolling flames so efficient, it dawned the inception of the Quadra-Fire name.

Next came Automatic Combustion Control (ACC). This advanced heat-management technology feeds the fire with air when it's needed most – for precision start-up and consistent, extended burns. Today, Quadra-Fire creates the cleanest burning, easiest to operate and most durable wood stoves available. It's a commitment, a tradition and a guiding principle of this rugged brand.

Outside air ready

All Quadra-Fire wood fireplaces are outside air kit ready. An outside air kit helps to provide additional air for combustion to the fireplace by drawing oxygen from outside the home. This helps the performance of the fireplace in properties that are particularly tightly-constructed or well insulated. If you are installing a wood burning fireplace in a new home, Quadra-Fire fireplaces are available with outside air kit to overcome air balance issues associated with modern construction.





Fully tested & compatible with VisionLINE Air Insulated flue.

Automatic Combustion Control

Automatic Combustion Control (ACC) is an advanced heatt-management technology from Quadra-Fire. ACC feeds the fire with air when it's needed most – for precision start-up and consistent, extended burns. Whether you are starting a cold stove, or reloading for the long burn, the automatic air control provides all the extra air to start the burning process, and then turns the stove down to your desired rate.



Four-Point Burn

The patented Quadra-Fire Four-Point Burn System produces intense rolling flames. Four combustion cycles extend the heat, enhance the fire and increase efficiency for durable, long-lasting performance.

1. Precision Start-Up

Airflow quickly routes to the heart of the fire.

2. Clear View

A shield of air runs behind the door, aiding combustion and keeping the glass clean.

3. Tertiary Burn Zone

Superheated air ignites flammable gases rising from the wood.

4. Quaternary Burn

Remaining impurities are burned above the baffle before exiting up the chimney.



Energy efficiency - what does it mean?

The average Southern Australian household will burn between 4-6 tons of wood per heating season. The average Australian slow combustion unit has an efficiency rating of 65%.

Quadra-Fire's average rating is up to 85%.

This equates to around 2 tons of wood being saved per year by purchasing a Quadra-Fire. With the average price of wood in most metropolitan areas around \$270 per ton, this can mean a saving of around \$540 per year.

Add to that a warranty that is industry leading warranty of beyond 10 years and features such as our patented Automatic Combustion Control and Quad-Burn Technology, makes Quadra-Fire the smartest choice for your wood burning fireplace.

 $_{4}$

Discovery 31LE

Great heat output in a convenient design

The 31LE Millennium wood stove celebrates the 25th anniversary of the best-selling 3100 Millennium wood stove. The unique design features an integrated wood storage area, together with all the Quadra-Fire features and technology... plus the added feature of optional tiled side panels to enhance the overall appearance and complement its surrounds.





Longer burns with impressive heat output

The classic design of the 43 Millennium fireplace allows it to fit into any room. Combining durable construction with impressive performance, the 43 Millennium delivers high heat output and ultra low emissions.





Features

- Automatic Combustion Control (ACC)
- Quadra-Fire's patented four-point burn technology
- Tuned for optimum burn time and performance
- Convenient wood storage
- Cast iron door with large ash lip
- Solid 6-8mm steel construction
- 8mm active cook top
- Most comprehensive warranty on the market

- Avg. Burn Time: Up to 10 hours
- Avg. Efficiency: 71%
- Peak Efficiency: 83%
- Emissions: 1.4gms/kg
- Heating Capacity: Up to 270sqm
- Max Log Length: 450mm



Features

- Automatic Combustion Control (ACC)
- Quadra-Fire's patented four-point burn technology
- Tuned for optimum burn time and performance
- Cast iron door with large ash lip
- Solid 6-8mm steel construction
- 8mm active cook top
- Most comprehensive warranty on the market

- Avg. Burn Time: Up to 12 hours
- Avg. Efficiency: 64%
- Peak Efficiency: 89%
- Emissions: 1gms/kg
- Heating Capacity: Up to 300sqm
- Max Log Length: 460mm







The 4300 Step Top is designed to allow you to customize the look and feel that works for your space. And as always, we keep easy operation in mind. Using the Automatic Combustion Control (ACC) makes this stove easy to light and allows you to give it a boost of air anytime the fire needs it. And don't worry, once the ACC is engaged you can just walk away and enjoy your day, it will close automatically in about 20 minutes.

Base Options







Queen Anne Legs - Black



Pedestal Base



Straight Cast Legs

Door Trim Options



Black Arched Door



Black Arched Door with Satin Nickel Trim

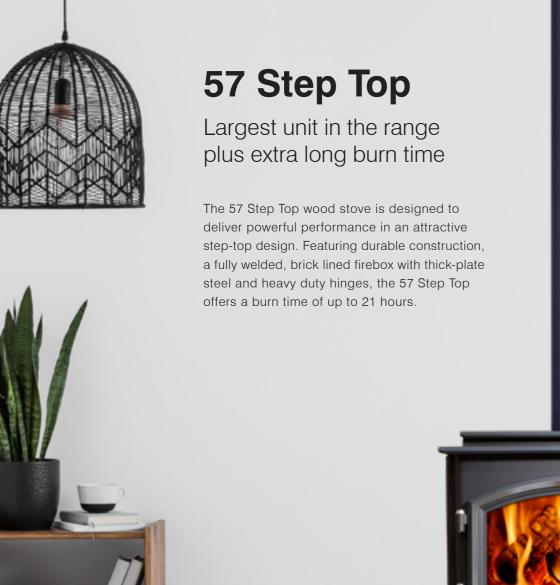


Black Rectangular Door

- Avg. Burn Time: Up to 12 hours
- Avg. Efficiency: 64%
- Peak Efficiency: 89%
- Emissions: 1gms/kg
- Heating Capacity: Up to 300sqm
- Max Log Length: 460mm







- Avg. Burn Time: Up to 21 hours
- Avg. Efficiency: 65%
- Peak Efficiency: 73%
- Emissions: 1.5gms/kg
- Heating Capacity: up to 370sqm
- Max Log Length: 480mm










Queen Anne Legs - Satin Nickel

Queen Anne Legs - Black

Pedestal Base

Door Trim Options





Black Arched Door



Black Arched Door with Satin Nickel Trim



Explorer III

Feature packed with functional design in mind

Achieve maximum heat and a clean burn with the Quadra-Fire Four Point Burn System. Eliminate the hassle, simply load the wood, light the fire and walk away. Featuring quick and easy cleaning with the Ash Removal System (ARS), and the top load feature makes it easier to build and maintain your fire. The Explorer is the most durable in its category – enjoy the looks and performance of cast iron, with a solid steel welded firebox built to last.



Expedition II

A traditional fireplace, sleek in design

The Expedition II steel wood insert provides a great value for those looking for the easiest wood insert to operate. Powered by the Quadra-Fire four-point burn system, The Expedition II provides an impressive fire that can be easily seen through the large cast iron glass door.

Automatic Combustion Control (ACC) provides you with more air when you want it for easier start up or that extra boost of heat when needed. This operates automatically once you set the ACC so no need to stick around and tend the fire, just enjoy the heat.



Features

- Automatic Combustion Control (ACC)
- Quadra-Fire's patented four-point burn technology
- Tuned for optimum burn time and performance
- Top load feature
- Cast over steel
- Solid 6-8mm steel construction
- Active cook top
- Most comprehensive warranty on the market

- Avg. Burn Time: Up to 16 hours
- Avg. Efficiency: 67%
- Peak Efficiency: 91%
- Emissions: 1.2gms/kg
- Heating Capacity: Up to 350sqm
- Max Log Length: 480mm



Features

- Automatic Combustion Control (ACC)
- Quadra-Fire's patented four-point burn system
- Solid 6-8mm steel construction
- Tuned for optimum burn time and performance
- Most comprehensive warranty on the market
- · Optional Cast Iron Surround

- Avg. Burn Time: Up to 8 hours
- Avg. Efficiency: 61%
- Peak Efficiency: 78%
- Emissions: 1.4gms/kg
- Heating Capacity: Up to 240sqm
- Max Log Length: 520mm



12 13

WS18

Australia's most efficient wood burning stove

The Eco-Choice WS18 medium-size wood-burning stove delivers warmth and comfort to your home, while being easy to operate and maintain.

The 'Easy start' system provides air straight into the heart of the fire with a single air control making lighting and re-loading a breeze.

The durable steel construction and brick-lined firebox ensures the WS18 will deliver heat for years to come.



Longer burn time with impressive firebox size

The Eco-Choice WS22 wood burning stove suits larger homes and boasts an impressive firebox size and burn times.

Featuring the same technology as the WS18, the step top design gives you appealing looks and a dual cooking zones from boil to simmer.



Features

- Eco-Choice 'Easy-start' system
- Quadra-Fire's patented four-point burn technology
- Tuned for optimum burn time and performance
- Cast iron door with large ash lip
- 4–6mm steel construction
- 6mm active cook top
- Most comprehensive warranty on the market

- Avg. Burn Time: Up to 8 hours
- Avg. Efficiency: 85%
- Peak Efficiency: 86%
- Emissions: 1.3gms/kg
- Heating Capacity: Up to 210sqm
- Max Log Length: 460mm



Features

- Eco-Choice 'Easy-start' system
- Quadra-Fire's patented four-point burn technology
- Tuned for optimum burn time and performance
- · Cast iron door with large ash lip
- 4-6mm steel construction
- 6mm active cook top
- Most comprehensive warranty on the market

- Avg. Burn Time: Up to 12 hours
- Avg. Efficiency: 82%
- Peak Efficiency: 85%
- Emissions: 1.2gms/kg
- Heating Capacity: Up to 300sqm
- Max Log Length: 560mm

14



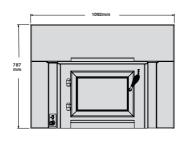
Specifications

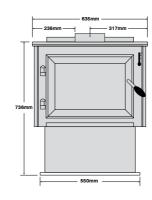
WINS18

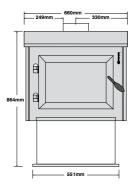
WS18

WS22

Front View

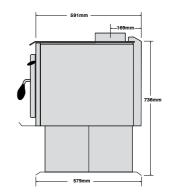


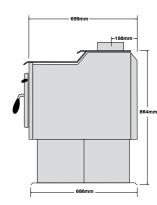




Side View

186 287 mm 132 mm 534r 154 mm





Features

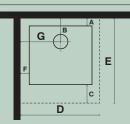
- Australia's most efficient wood fire insert
- Wide opening door with single lever operation
- Air wash system to keep the glass clean
- Zero clearance option available
- Fan included as standard

Avg.	Burn	Time:	Up	to	8	hours

- Avg. Efficiency: 77%
- Peak Efficiency: 86%
- Emissions: 1.1gms/kg
- Heating Capacity: Up to 210sqm
- Max Log Length: 460mm

Measurements

	WINS18
Min. Firebox Opening Front Width	622mm
Min. Firebox Opening Back Width	622mm
Min. Firebox Opening Height	546mm
Min. Firebox Opening Depth	406mm
Weight	153kgs



--- Floor protector

Wood Stove unit clearances

PARALLEL POSITIONING

Description			Flue Kit	Default Flue Kit		
		WS18	WS22	with Flue Shield (WS22 only)		
Α	Min. clearance from back of unit to rear wall	175	300	100		
В	Min. clearance from centre of spigot to rear wall	345	468	268		
С	Min. distance from front of base to floor protector front	300	300	300		
D	Min. floor protector front width	800	800	800		
E	Min. distance from rear wall to front of floor protector	1066	1291	1091		
F	Min. distance from unit side to side wall	300	400	400		
G	Min. clearance from centre of spigot to side wall	618	730	730		
Measurements in millimetres.						

A Q

---- Floor protector

Wood Stove unit clearances

CORNER POSITIONING

	Description	Default Flue Kit		
		WS18	WS22 with Flue Shield	
Α	Min. clearance from firebox corner to walls	155	75	
В	Min. distance from centre of spigot to side wall	499	427	
С	Min. distance from corner wall to floor protector front	1291	1301	
D	Min. floor protector projection from corner wall	728	731	
Е	Min. floor protector front width	800	800	
F	Min. overall floor protector depth	1427	1435	
N 4 -				

Measurements in millimetres.

16 1

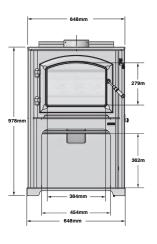
Specifications

Discovery 31LE

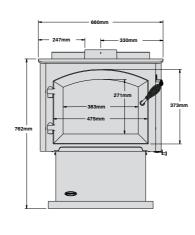
4300 Step Top

43 Millennium

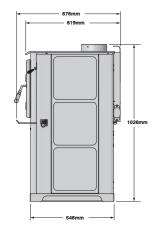
Front View

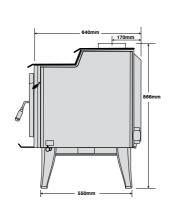


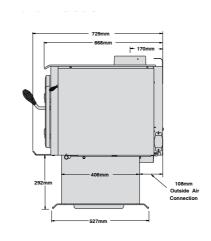




Side View





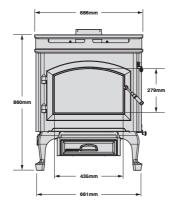


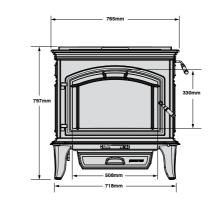
57 Step Top

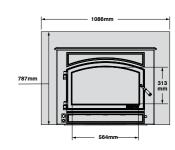
Explorer III

Expedition II

Front View

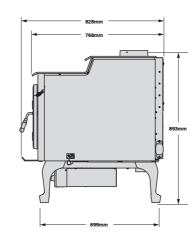


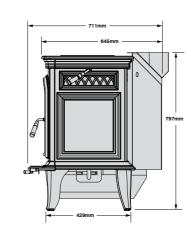


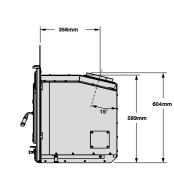


Available with either legs or pedestal.

Side View



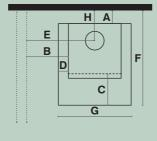




Quadra-Fire freestanding unit clearances

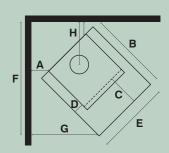
PARALLEL POSITIONING with Australian default flue kit fitted

	31LE	4300	43ST	5700ST	EXPLORER III	EXPLORER III with heat shield
Α	175	200	125	200	250	150
В	360	400	375	330	400	
С	300	300	400	450	320	
D	80	69	70	76	60	
E	668	730	705	673	783	
F	1062	1133	1170	1410	1210	1110
G	800	798	800	850	885	
Н	345	370	296	365	350	250
Measurements in millimetres.						



CORNER POSITIONING with Australian default flue kit fitted

	31LE	4300	43ST	5700ST	EXPLORER III
Α	225	250	150	100	175
В	887	933	1181	1210	960
С	300	300	400	450	320
D	80	69	70	76	60
Е	800	798	800	850	885
F	1322	1380	1400		1400
G	756	910	835		765
Н	532	545	505	462	498



Measurements in millimetres.

NOTE: Flue Collar size is 6 inch (152mm) diameter (ID). Above dimensions are for reference only. We recommend measuring individual units at installation. Refer to installation manual for detailed specifications on installing this product. Quadra-Fire reserves the right to update products and/or specifications periodically. The images and descriptions in this brochure are provided to assist in product selection only.



quadrafire.com.au

Disclaimer: Whilst Jetmaster makes every effort for accuracy, some finishes in this brochure may vary from actual product.





