

#### **VISIONLINE**

# Emberglow Cove

Introducing the first suspended electric fireplace to the Australian and New Zealand Market.

The precision-engineered metal teardrop casing, combined with meticulously designed logs and integrated LED flicker, creates an exceptionally lifelike appearance, set against a foundation of black rock and crystals for aesthetic enhancement. The high-definition LCD screen offers various flame background options, allowing for personalised ambiance customisation.

#### **Key Features**

- Designed to be suspended from the ceiling at your chosen height. Extra lengths available for high ceilings
- Ability to rotate 360 degrees to give you the perfect view on any angle
- Full HD LCD screen provides the most realistic flame
- Log set with LED flickering lights
- · Generous media bed for depth and realism
- Concealed heat output vent 1.5kw max heat setting
- Convenient remote control (controls flame files, fan, heat output and timer)
- No floor protector or clearance requirements



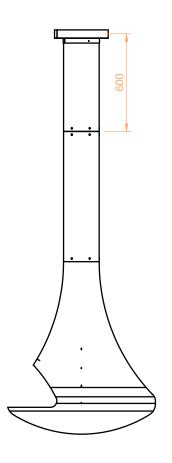
## **Specifications**

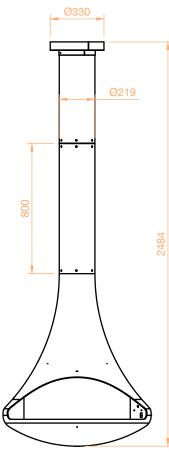
## **Power requirements:**

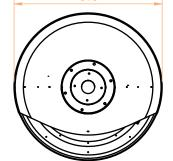
240v 10amp isolated power supply (located in the roof space)

## Weight of appliance:

103 kg as shown









VisionLINEfire.com.au